

Automating A Workflow For High Throughput Genomic **Analysis Of Wildlife Pathogens In Wyoming**

Yasin M. Ahmed, Silba S. Dowell, Chris MacGlover, Tera N.Swaby, Liudmila S. Mainzer

Abstract

Automated Workflow Management system makes it possible to orchestrate multistep, complex, time-consuming processes in a well-organized, parallelized, reproducible fashion. In our current study, we developed an automated genome analysis workflow to identify bacterial isolates from infected wildlife samples using Nextflow platform [1]. For that purpose, individual bioinformatics programs were channeled together in a single pipeline deployed on the Teton HPC cluster at the University of Wyoming [3-9].

Background

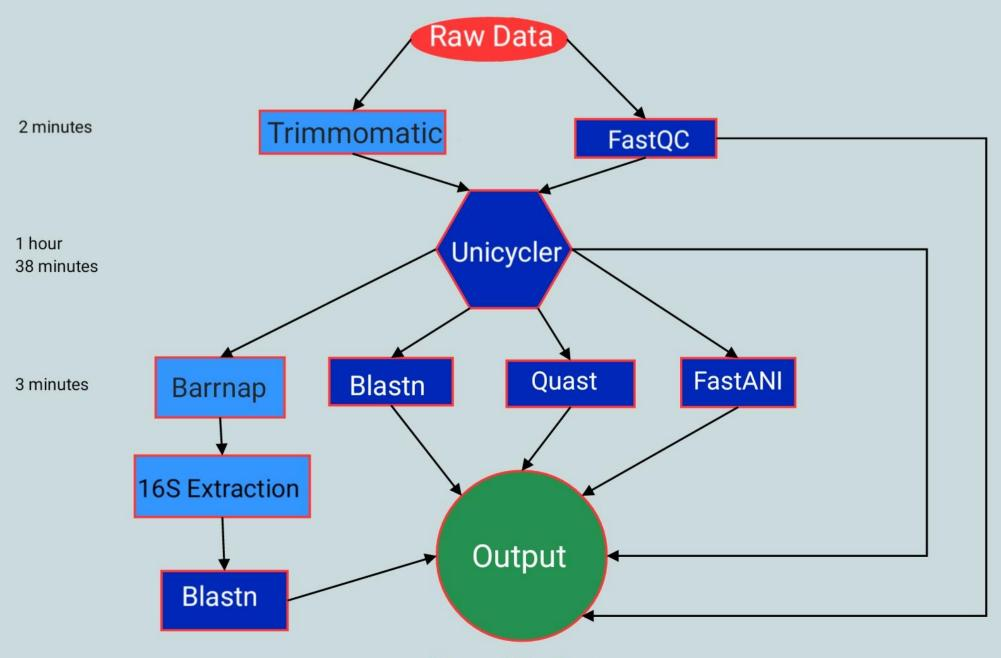
- Whole genome sequencing technologies are becoming robust and inexpensive. Yet the cost of computational analysis and the human effort in deploying and maintaining the code is still very significant.
- Our objective was to develop a data analysis pipeline that can process very large datasets in a rapid, efficient, standardized manner using the high performance Nextflow platform.
- This enables the discovery of the microbial groups linked to wildlife diseases researched at the Wyoming State Vet Lab [2].

Methods

- Nextflow is an automated workflow management platform that allows the incorporation of multiple written in different computer programs languages. The advantages include data-level parallelism (running several processes at once) and ease of code maintenance [1].
- We defined the parameters used by the processes in a .config file, whereas the scripts themselves were written as .nf files.
- We used the DSL2 syntax for programming the input channels and emit methods to organize several programs into a streamlined workflow.
- Workflow was deployed across several 16-core nodes, each with 128 GB RAM. Total runtime was 1hr and 42min 56s.



Figure 1. Samples were collected from diseased wildlife: Bighorn sheep, wild turkey. Bacteria were isolated and hybrid sequencing was performed (Oxford nanopore and Illumina) to serve as input to the standardized automated bioinformatics workflow.



1 hour 42 minutes

Figure 2. The workflow included standard bioinformatics tools used for whole genome analyses. Intermediary steps = light blue. Final output steps = dark blue.

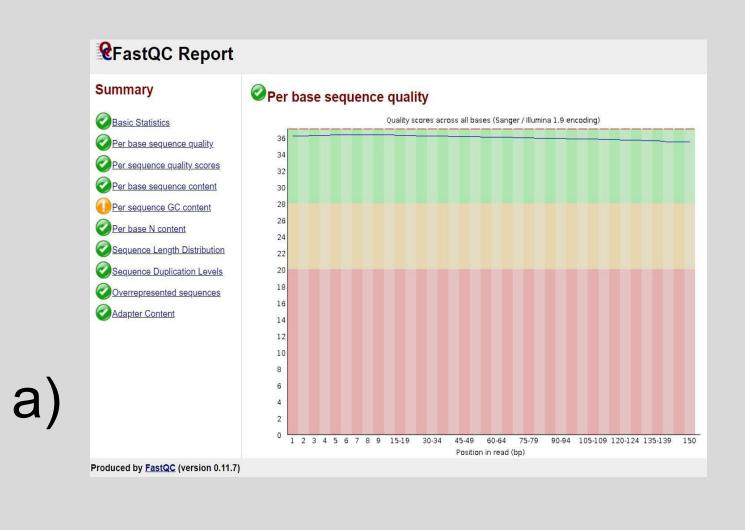
	unicycler' Dir "\${params.output}/unicycler_results"
input:	
Tubac.	path Input_Short_Read_1
	path Input_Short_Read_2
	path Input_Long_Read
	val Threads
	path Output
output:	
	path("output/assembly.fasta"), emit: contigs
script:	
	module load miniconda3
	conda activate /pfs/tc1/project/arcc-students/bio2
	unicycler -1 \${Input_Short_Read_1} -2 \${Input_Short_Read_2} -1 \${Input_Long_Read} -t \${Threads} -o \${Output_

Figure 4. Example syntax layout of the Unicycler process in Nextflow.

T.	Avibacterium volantium	GTATTTTATG <mark>A</mark> TTAATAA <mark>TA</mark> ACAAGTA	ATGTGTTAATATTAT	TAGA	AGGAGGATTTTTATC	Launching `full.nf` [fervent_bartik] - revisio	n: 7e78e06e20
	Avibacterium volantium	TTTGTACATAAACGTCCAAAAAAATGC				executor > slurm (11)	
	Avibacterium volantium	AATTTCGGGTAGCTCGCCTACCCTTAT				[90/ecee78] process > fastqcRun (1)	[100%] 2 of 2 🛛
	Avibacterium volantium	AATTTTGGGTAGCCCGCCTACCCTTAT	IATTTTTTGCCAAT <mark>T</mark>	TTG	AGGAGGGAACGCATG	<pre>[cc/ab8856] process > TrimSequences PE</pre>	[100%] 1 of 1 🛛
	Avibacterium volantium	TTTCATGGGTAGCCCGCCTACCCTTAT	I <mark>ATTTTTTTTG</mark> CCAAT <mark>T</mark>	TTGi	A <mark>GGAGGGATGTAAAA</mark> TG	[fe/a778e8] process > TrimSequences SE	[100%] 1 of 1 🖻
T I	Avibacterium volantium	ATTCATGGGTAGCTTGCCTACCCTTAT					
Avibacterium	Avibacterium avium	ATTATGGGGTAGTCCACCTACCCTTAT				<pre>[a2/d7e5a6] process > Unicycler_Hybrid_Assembl</pre>	
1	Avibacterium avium	TTCACAGGGTAGCCCGTCTACCCTTAT				<pre>[f2/22b3be] process > quastRun</pre>	[100%] 1 of 1 🛛
	Avibacterium avium	CCC <mark>ACAGGGAA</mark> AAATATATATATAATT				[91/c5d021] process > blast1	[100%] 1 of 1 🛛
	Avibacterium gallinarum	AA <mark>TA</mark> TTCTTA <mark>A</mark> TTAA <mark>G</mark> TT <mark>TC</mark> TG <mark>T</mark> TT				[19/96acdc] process > fastani	[100%] 1 of 1 🛛
1 1	Avibacterium gallinarum	-AAAGAGAGCCCCCGGGCTTTTCTTTT	I <mark>AT</mark> CAAAAAAAGAA <mark>CA</mark> TA <mark>T</mark>	GTGCGAG	A <mark>GGAGGTA-CTGGCA</mark> TG		
1	Nicoletella semolina	TA <mark>TAAAGGCT</mark> TTTAA <mark>G</mark> AAG <mark>CTT</mark> -T				<pre>[7b/1a7ec7] process > barrnap</pre>	[100%] 1 of 1 🛛
Nicoletella	Nicoletella semolina	AGTAAAAGGCATTAAAAAGCCCTCT				<pre>[ed/97e3bc] process > foo</pre>	[100%] 1 of 1 🛛
Wiebletend	Nicoletella semolina	AGAAAAAAGCATTAAATGGCTCGT				<pre>[5e/ae3232] process > blast2</pre>	[100%] 1 of 1 🛛
Actinobacillus	Actinobacillus seminis	AAGAATGCGTATTAAATTTAGAACCAC				Completed at: 30-Jul-2022 20:44:05	
1 [.	Actinobacillus seminis	TAAACATAAAACTTTGT- <mark>TTC</mark> TTATAG	I <mark>CTTTTTTT</mark> ATTTAT <mark>I</mark>	TTATTTA	ATTGATATATC		
			and the second se			Duration : 1h 41m 56s	
Avibacterium volantiumm 2318108 1484 95.8890 2418							
AV	/ibacteriu	m volantiumm 2318	108 1484	95.822	2412		
Δ	/ibacteriu	Eigura 6 Darallal av	ure 6. Parallel execution				
	ibuccel iu		100 1404	95.822	2712	FIGULE 0. Falallel ex	

Figure 5. Identification of the pathogens by Blast search against the NCBI database of reference genome [11].





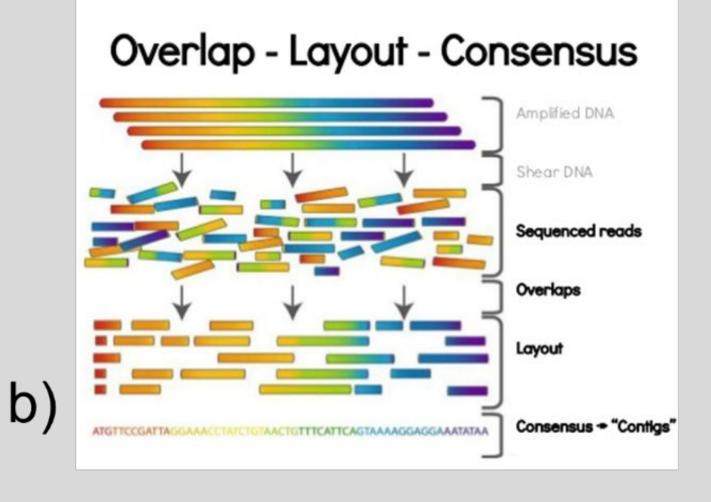


Figure 3. a) Quality of input reads assessed by FastQC. b) De-novo hybrid assembly of whole bacterial genome from short and long reads by Unicycler [10].

 $X T F L O W \sim version 21.10$.

of multiple programs run by Nextflow.

Discussion

Our nextflow automation is advantageous:

Future Directions

Conclusion

Our Nextflow based pipeline is efficiently capable of pangenomic analysis of bighorn sheep pathogens. In the future, it will be used to perform other types of analyses such as metagenomics to understand the affects of microbial communities in livestock and wildlife diseases.

Acknowledgments

References

- http://www.bioinformatics.babraham.ac.uk/projects/fastqc/
- **Biol 2017**
- Barrnap (RRID:SCR 015995) http://www.ncbi.nlm.nih.gov/books/NBK21097/

- [10] <u>http://www.chromnet.net</u> [11] <u>https://www.bitesizebio.com</u>



• A single Nextflow command deploys 9 bioinformatics programs along with their numerous dependencies.

• User does not have to change every single script every time to run different input data files.

• User can run this analysis without having significant programming knowledge.

• Several programs run in parallel, saving time.

• The process is highly reproducible.

• Passing of intermediary data between programs is automatic. This is human-error proof.

• The outputs are delivered in a very well-organized way, easy to find and interpret.

• The pipeline can be used currently for any bacterial pathogen identification.

• Simple modifications of the current pipeline will enable the program to perform additional array of analyses. It is maintainable.

• We will apply the pipeline for large amount of dataset of wildlife and livestock pathogens in Wyoming.

• The workflow is easy to adapt to other pathogens, such as viruses (e.g. monkey pox, COVID, etc.)

Many thanks to the Advanced Research Computing Center (ARCC) for supporting this work and providing the computing resources. • We are grateful to the UW School of Computing and Prof. Bryan Shader for supporting the initial POC of writing this workflow in Bash. • Special thanks to Simon Alexander for assisting with the initial setup and training on the Teton cluster at ARCC.

^[1] P. Di Tommaso, et al. Nextflow enables reproducible computational workflows. Nature Biotechnology 35, 316–319 (2017) doi:10.1038/nbt.3820 [2] B. Harris, J. Hicks, M. Prarat, S. Sanchez, and B. Crossley, "Next-generation sequencing capacity and capabilities within the National Animal Health Laboratory Network," Journal of Veterinary Diagnostic Investigation, vol. 33, no. 2, pp. 248–252, 2020. [3] Andrews, S. (2010). FastQC: A Quality Control Tool for High Throughput Sequence Data [Online]. Available online at:

^[4] Bolger, A. M., Lohse, M., & Usadel, B. (2014). Trimmomatic: A flexible trimmer for Illumina Sequence Data. *Bioinformatics*, btu170. Wick RR, Judd LM, Gorrie CL, Holt KE. Unicycler: resolving bacterial genome assemblies from short and long sequencing reads. PLoS Comput

Madden T. The BLAST Sequence Analysis Tool. 2002 Oct 9 [Updated 2003 Aug 13]. In: McEntyre J, Ostell J, editors. The NCBI Handbook [Internet]. Bethesda (MD): National Center for Biotechnology Information (US); 2002-. Chapter 16. Available from:

Alexey Gurevich, Vladislav Saveliev, Nikolay Vyahhi and Glenn Tesler, QUAST: quality assessment tool for genome assemblies, *Bioinformatics* (2013) 29 (8): 1072-1075. doi: 10.1093/bioinformatics/btt086 First published online: February 19, 2013 Jain, C., Rodriguez-R, L.M., Phillippy, A.M. et al. High throughput ANI analysis of 90K prokaryotic genomes reveals clear species boundaries. Nat Commun 9, 5114 (2018). https://doi.org/10.1038/s41467-018-07641-9.